

## **Technical Drawings**

Concrete construction waterproofing system





#### **Technical Drawings**

Concrete construction waterproofing system



#### Content

#### **Expansion joints/Construction joint**

	ASO®-Tape		
4	Expansion joint, wall		1.5.1.1.10
5	Construction joint, wall / slab	Retrospective execution	1.5.1.1.11
	AQUAFIN®-CJ6		
6	Construction joint, wall / slab	Flush slab	1.5.1.1.11
7	Construction joint, wall / slab	Protruding floor slab	1.5.1.1.11
	AQUAFIN®-CJ1		
8	Protection of construction joint with swellable v	vaterstop tape Flush floor slab	1.5.1.1.11
9	Protection of construction joint with swellable v	vaterstop tape Protruding floor slabe	1.5.1.1.11
	AQUAFIN®-CJ5		
10	Construction joint, wall / slab	Flush floor slab	1.5.1.1.11
11	Construction joint, wall / slab	Protruding floor slab	1.5.1.1.11

#### Green concrete waterproofing system

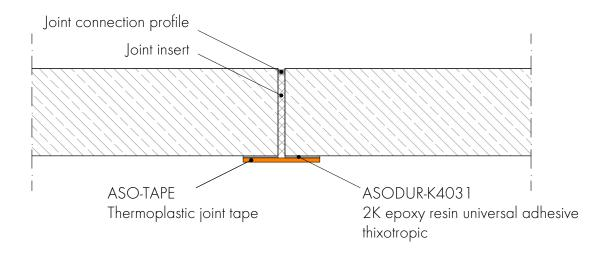
	AQUAFIN®-WM12 / Surface area		
12	Membrane joint, floor		1.5.2.1.10
13	Expansion joint, floor		1.5.2.1.11
14	Horizontal construction joint		1.5.2.1.12
15	Installation against trench		1.5.2.1.13
16	Spread, wall		1.5.2.1.14
	AQUAFIN®-WM12 / Penetrations		
17	Integration of bored pile, flush		1.5.2.2.11
18	Integration of bored pile		1.5.2.2.12
19	Pipe penetration, wall		1.5.2.2.13
20	Pipe penetration, floor slap		1.5.2.2.14
21	Anchor, lightning protection		1.5.2.2.15
	AQUAFIN®-WM12 / Wall/Floor		
22	Connection to existing building structure		1.5.2.3.10
23	Floor/wall transition	Protruding floor slab	1.5.2.3.11
24	Wall installation with AQUAFIN®-RB400	Protruding floor slab	1.5.2.3.12
25	Floor/wall transition	Flush floor slab	1.5.2.3.13



Thermoplastic joint tape

#### Expansion joint, wall

Retrospective execution

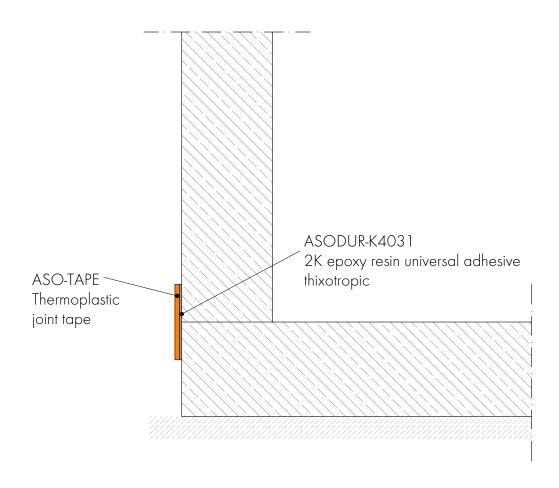


Overlap area ASO-TAPE / watertight concrete >5cm up to 2bar and >20cm with water pressure 2 to 5bar

#### Thermoplastic joint tape

#### Construction joint, wall / slab

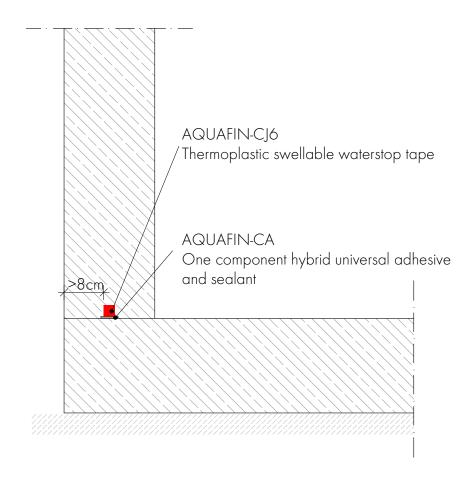
Retrospective execution



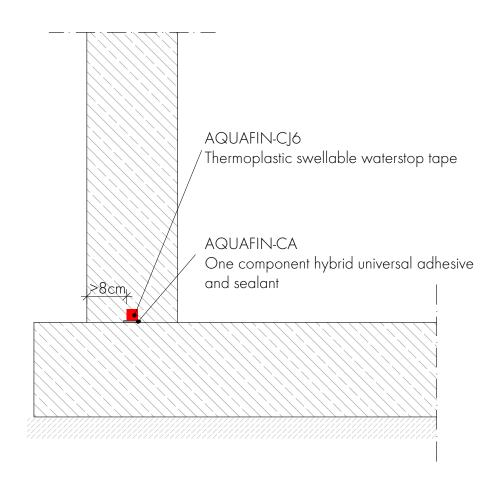
Overlap area ASO-TAPE / watertight concrete >5cm up to 2bar and >20cm with water pressure 2 to 5bar



# AQUAFIN®-CJ6 Thermoplastic swellable waterstop tape Construction joint, wall / slab Flush slab



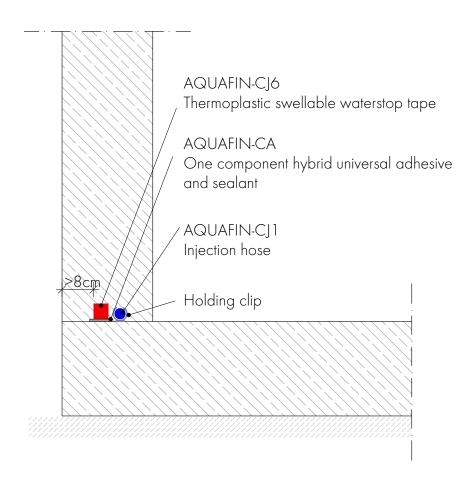
## AQUAFIN®-CJ6 Thermoplastic swellable waterstop tape Construction joint, wall / slab Protruding floor slab





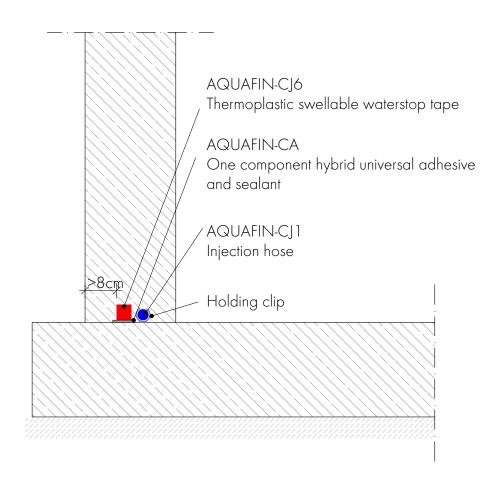
#### AQUAFIN®-CJ1 Injection hose

# Protection of construction joint with swellable waterstop tape Flush floor slab



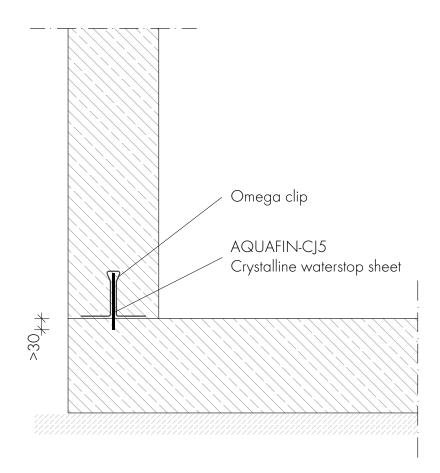
#### AQUAFIN®-CJ1 Injection hose

#### Protection of construction joint with swellable waterstop tape Protruding floor slab

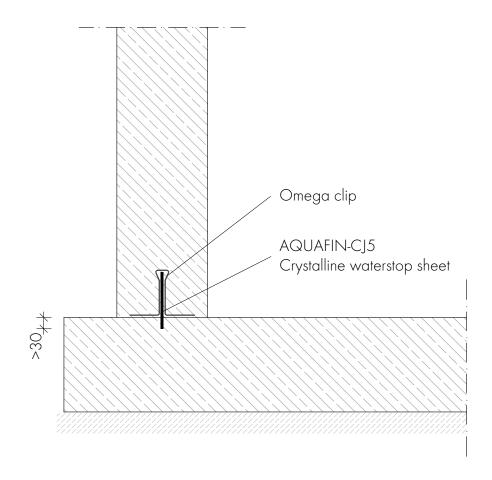




## AQUAFIN®-CJ5 Crystalline waterstop sheet Construction joint, wall / slab Flush floor slab

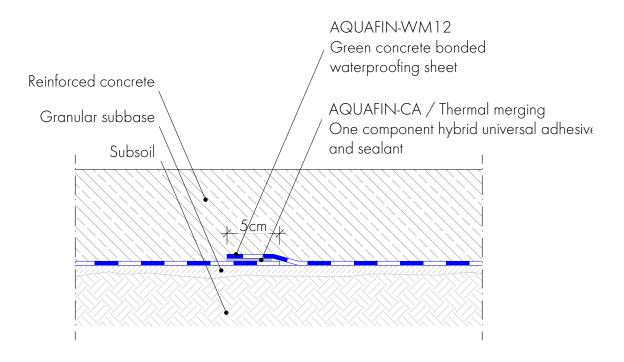


## AQUAFIN®-CJ5 Crystalline waterstop sheet Construction joint, wall / slab Protruding floor slab





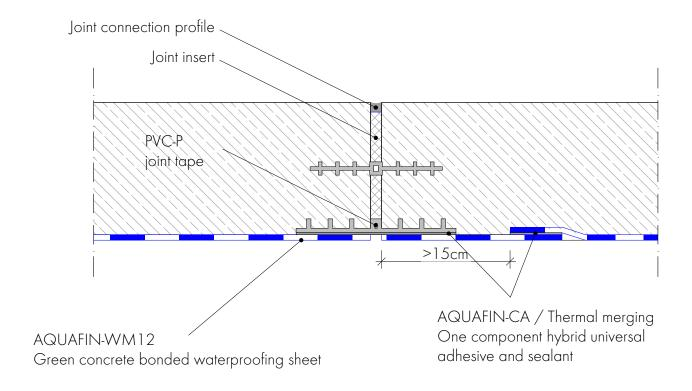
#### AQUAFIN®-WM12 Green concrete bonded waterproofing sheet Membrane joint, floor



Overlap area thermal merging / bonding >4cm



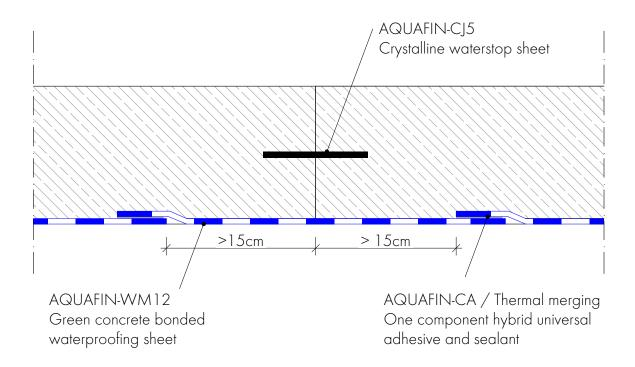
## AQUAFIN®-WM12 Green concrete bonded waterproofing sheet **Expansion joint, floor**



Thermal merging / bonding in the overlapping area >4cm



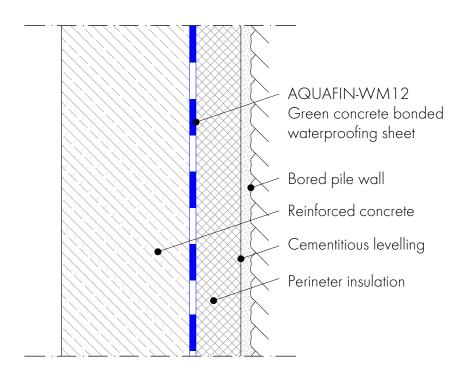
## AQUAFIN®-WM12 Green concrete bonded waterproofing sheet Horizontal construction joint



Thermal merging / bonding in the overlapping area >4cm

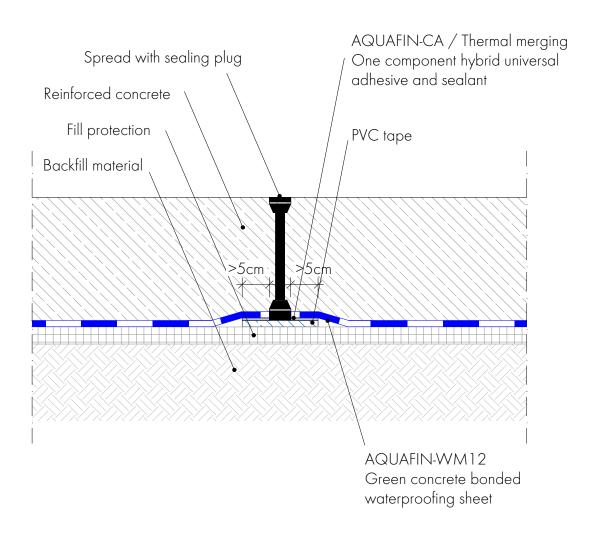


## AQUAFIN®-WM12 Green concrete bonded waterproofing sheet Installation against trench

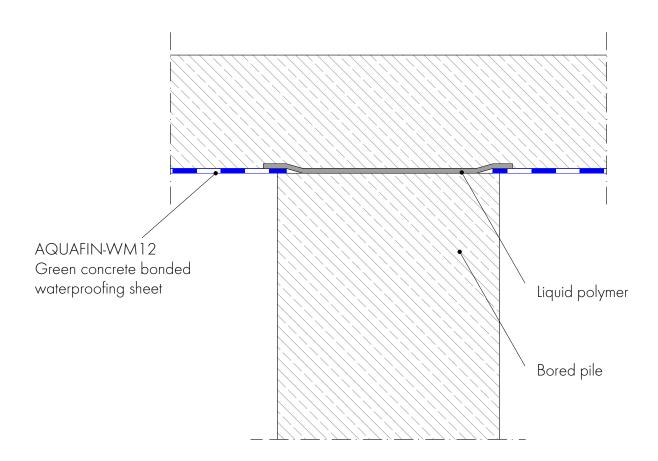




## AQUAFIN®-WM12 Green concrete bonded waterproofing sheet Spread, wall

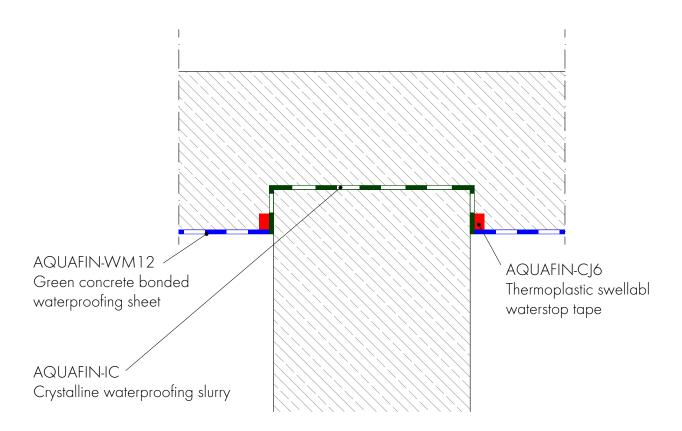


## AQUAFIN®-WM12 Green concrete bonded waterproofing sheet Integration of bored pile, flush

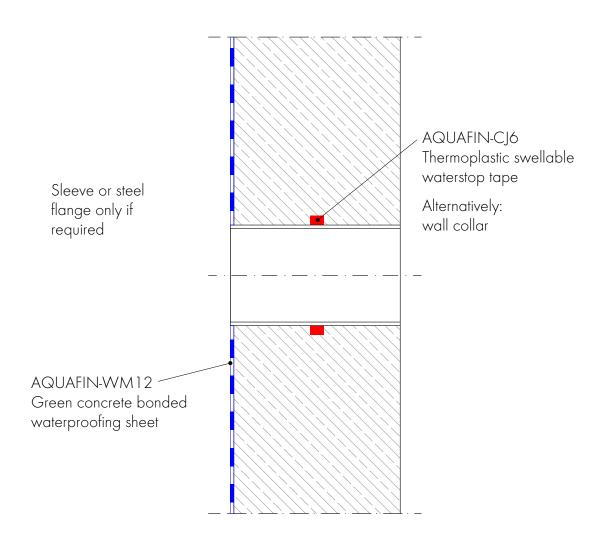




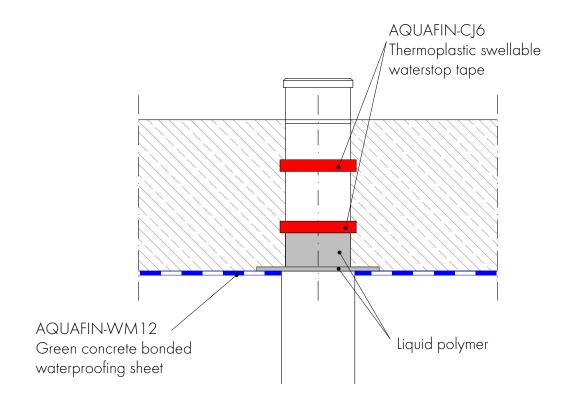
## AQUAFIN®-WM12 Green concrete bonded waterproofing sheet Integration of bored pile



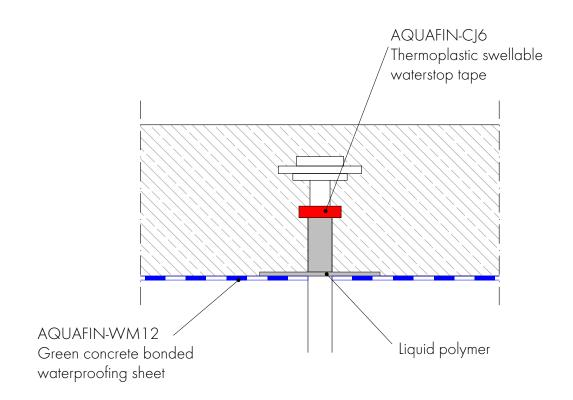
## AQUAFIN®-WM12 Green concrete bonded waterproofing sheet Pipe penetration, wall



## AQUAFIN®-WM12 Green concrete bonded waterproofing sheet Pipe penetration, floor slap

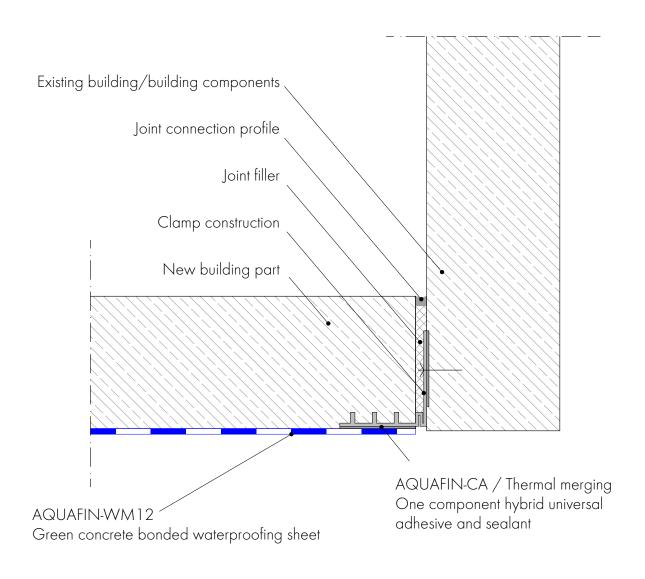


## AQUAFIN®-WM12 Green concrete bonded waterproofing sheet Anchor, lightning protection





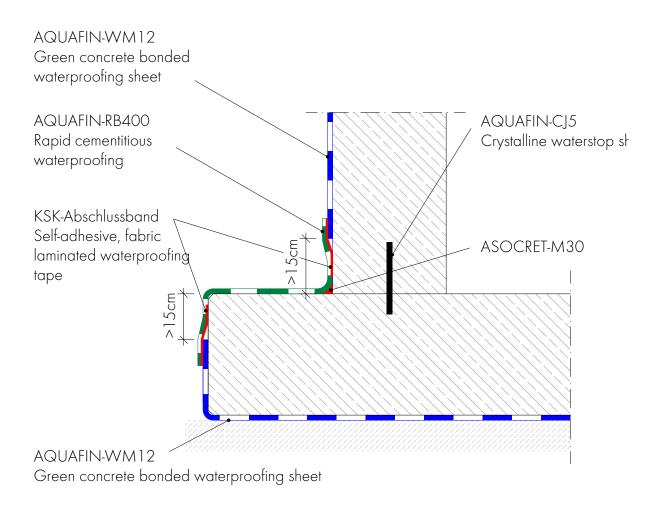
## AQUAFIN®-WM12 Green concrete bonded waterproofing sheet Connection to existing building structure



## AQUAFIN®-WM12 Green concrete bonded waterproofing sheet

## Floor/wall transition


Protruding floor slab



KSK-Abschlussband in the overlapping area AQUAFIN-WM12 / -RB400 10cm half overlapped



## AQUAFIN®-WM12 Green concrete bonded waterproofing sheet Wall installation with AQUAFIN®-RB400 Protruding floor slab



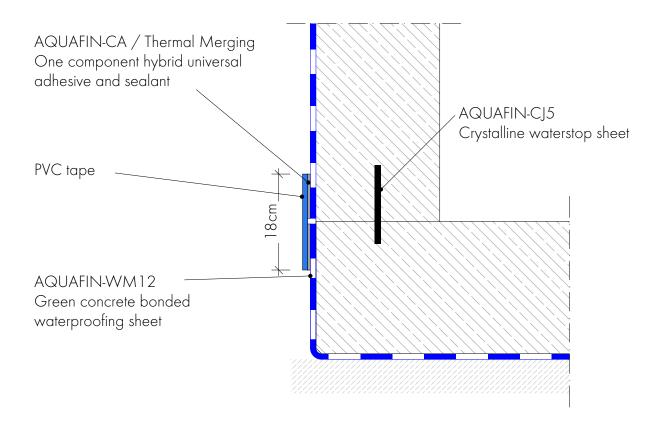
KSK-Abschlussband in the overlapping area AQUAFIN-WM12 / -RB400 10cm half overlapped





## AQUAFIN®-WM12 Green concrete bonded waterproofing sheet

#### Floor/wall transition

Flush floor slab







The SCHOMBURG Group develops, produces and distributes building product systems for the areas of:

- Waterproofing and repair of buildings
- Tiles/natural stone/screed application
- Ground protection/floor coating systems
- Concrete technology

For over 80 years SCHOMBURG's development competence has been a recognised feature in both the domestic and the worldwide marketplace. Building product systems that are produced in-house are highly prized around the world.

Experts value the quality and the efficiency of building product systems, the services and therefore the core competence of the group of companies.

To meet the demanding requirements of an everchanging market, we continuously invest in the research and development of new and already existing products. This guarantees an ever increasing product quality to the satisfaction of our customers.

SCHOMBURG GmbH & Co. KG Aquafinstraße 2-8 D-32760 Detmold (Germany) Telephone +49-5231-953-00 Fax +49-5231-953-333 www.schomburg.com



